BEAL CITY ELEMENTARY

BEAL CITY ELEMENTARY



2023-2024 SCHOOL ANNUAL REPORT COVER LETTER

Jason Johnson, Principal

Principal's Greeting/Message

January 11, 2024

Dear Parents and Community Members:

We are pleased to present you with the Annual Education Report (AER) which provides key information on the 2022-23 educational progress for the Carl D. Mayes Elementary. The AER addresses the complex reporting information required by federal and state laws. The school's report contains information about student assessment, accountability, and teacher quality. If you have any questions about the AER, please contact Jason Johnston, Principal, for assistance.

The AER is available for you to review electronically by visiting https://bit.ly/2WzharV, or you may review a copy in the main office at your child's school.

For the 2022-23 school year, schools were identified based on previous years' performance using definitions and labels as required in the Every Student Succeeds Act (ESSA). A Targeted Support and Improvement (TSI) school is one that had at least one underperforming student subgroup in 2022-23. An Additional Targeted Support (ATS) school is one that had a student subgroup performing at the same level as the lowest 5% of all schools in the state in 2021-22. A Comprehensive Support and Improvement (CSI) school is one whose performance was in the lowest 5% of all schools in the state or had a graduation rate at or below 67% in 2021-22. Some schools are not identified with any of these labels. In these cases, no label is given. Our school has not been given any of these labels.

State law requires that we also report additional information, which you can find on the following pages.

Beal City Elementary is working hard to address proficiency deficits in reading and math. In 2018, 34% of our 3rd grade students met the proficiency standard on the M-STEP. We began a rigorous process of evaluating our curriculum materials, adjusting our instruction, and partnering with the Reading Now Network to strategically improve this. Since then, we have consistently improved and continue to score above our ISD and State averages. In 2022-23 we also began to provide professional development in math for all staff. This was coupled with adding a Math Interventionist to address our gaps. We are seeing significant increases in our early grades, and we are excited to see how this impacts our performance on state testing.

Sincerely,

Jason L. Johnston, Principal

2023-2024 Annual Education Report

Description of the School

Carl D. Mayes Elementary School serves students in kindergarten through fifth grade in the Central Michigan area. Nearly 57% of our student population is comprised of school of choice students from surrounding districts. Programs provided at the school include Preschool, Title 1 Targeted Assistance, Math Intervention, and special education Resource Room services. Specials classes include computers, library, music, and physical education. Additional educational opportunities are provided to students through assemblies, our annual Field Day, musical productions, Family Literacy Night, Family Math Night, Reading Month activities, and family events planned after school.

Process for Assigning Pupils to the School

All district pupils in kindergarten through fifth grade are assigned to Carl D. Mayes Elementary since there is only one building in this district that serves this grade span of pupils. Students may also be assigned to this building for a program offered that better meets their educational needs.

Status of 3-5 Year School Improvement Plan

A copy of the School Improvement Plan is available on our school website at www.bealcityschools.net. The School Improvement Team, composed of several focus groups, meets regularly during the school year. The purpose of the team is to develop, review and evaluate goals, objectives and strategies for the School Improvement Plan. The School Improvement Team facilitates the continuous collection and analysis of academic assessment data to guide instruction and evaluate progress toward student achievement goals.

	PROGRESS						
GOALS	NOT YET	MAKING	COMPLETED				
	BEGUN	PROGRESS					
All students attending Beal City Mayes Elementary will become career and	college ready	y readers					
Our goal is to continue to refine our Tier 1 curriculum and		Х					
instruction, in order to improve 3 rd grade ELA M-STEP scores by							
5% each year.							
The reading components of a Multi-Tiered System of Supports							
include systems to address the continuum of reading needs							
across the student body, evidence-based practices focused on							
the Big Ideas of Reading designed to improve reading outcomes							
for all students, and data use and analysis. These components are							
further defined in the Reading Tiered Fidelity Inventory,							
Elementary-Level Edition, and Secondary Level Edition and							
aligned to MDE's five essential components of MTSS.							

Core Curriculum Status

A copy of the Core Curriculum is available at the link below on our school website. We follow the state's prescribed model for curriculum and we are continually working to refine what we have in place.

(http://www.bealcityschools.net/vnews/display.v/SEC/Departments%7CCurriculum)

English Language Arts

The English Language Arts curriculum follows Michigan approved Common Core State Standards. Building educators utilize "Journeys", verified by research conducted by Houghton, Mifflin, Harcourt. The English Language Arts curriculum was last approved by our local Board of Education in 2016. Being our first year using the program, teachers are working to figure out the best way to utilize the wealth of resources that Journeys provides. We are using staff meeting time for teachers to collaborate and share ways that the program is being successful in their classroom.

Mathematics

The Mathematics curriculum follows the Common Core State Standards (CCSS) approved by Michigan's State Board of Education. Building educators utilize the Houghton Mifflin Harcourt Math In Focus math series with research verified by the publishers of that company. The Mathematics program was just approved by our local Board of Education in May of 2013. Students receive additional math instruction and assessment through Math Counts. Our staff receives ongoing professional development in mathematics.

Science

The Science curriculum follows the Grade Level Content Expectations approved by Michigan's State Board of Education. In the 2019-20 school year, we have implemented a new science resource, Science Dimensions from Houghton Mifflin Harcourt. The Science curriculum was approved by our local Board of Education in 2019. Our staff received professional development at the beginning of this school year from Houghton Mifflin Harcourt.

Social Studies

The Social Studies curriculum follows the Grade Level Content Expectations approved by Michigan's State Board of Education. Building educators utilize the Timelinks series verified by research conducted by Macmillan-McGraw-Hill, publishers of this series. The Social Studies program was last approved by our local Board of Education in 2009. Our staff receives professional development and updates through Macmillan-McGraw-Hill.

Aggregate Local Assessment Data

The Beal City Elementary staff has aligned their curriculum to meet the current State Standards, Benchmarks and Grade Level Content Expectations. Assessments are based on the criteria set forth by the State of Michigan and the Federal Government. Further, we utilize many different kinds of assessments to measure student learning. Our key assessment tool is NWEA. We administer it 3 times per year and use the results to adjust course work and assignments. In-class assessments are chosen that best match the expected learning outcomes. Progress monitoring assessments are administered, recorded and tracked in each grade. Unit tests are given in math, science, social studies, and language arts. These tests include matching, multiple choice, short answer, thinking maps, and essay formats. Early Childhood educators often assess with checklists.

NWEA Student Growth

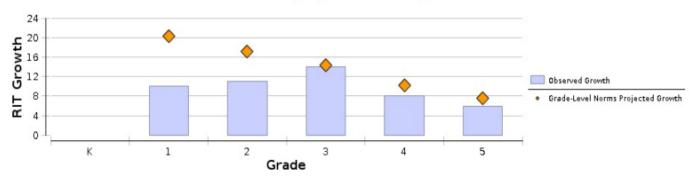
Fall 2021- Fall 2022

Carl D. Mayes Elementary

Language Arts: Reading

		Comparison Periods							Growth Evaluated Against							
			Fall 202)		Fall 2021			th	Grade-Level Norms			Student Norms			
Grade (Fall 2021)	Total Number of Growth Events‡	Mean RIT Score	Standard Deviation	Achievement Percentile	Mean RIT Score	Standard Deviation	Achievement Percentile	Observed Growth	Observed Growth SE	Projected School Growth	School Conditional Growth Index	School Conditional Growth	Number of Students With Growth Projections	Number of Students Who Met Their Growth Projection	of Students Who Met Growth	Median Conditional Growth
K	1	*			*			*					*			
1	34	140.3	17.9	76	150.3	9.2	15	10	3.3	20.4	-3.31	1	34	7	21	19
2	32	159.0	14.2	71	170.2	16.6	37	11	1.2	17.2	-2.53	1	32	7	22	26
3	34	169.5	16.0	33	183.8	13.1	35	14	2.6	14.3	0.00	50	34	19	56	59
4	41	188.2	14.3	59	196.0	14.0	46	8	2.0	10.2	-1.27	10	41	17	41	39
5	45	197.4	11.4	54	203.4	12.3	44	6	1.2	7.6	-1.15	13	45	23	51	47

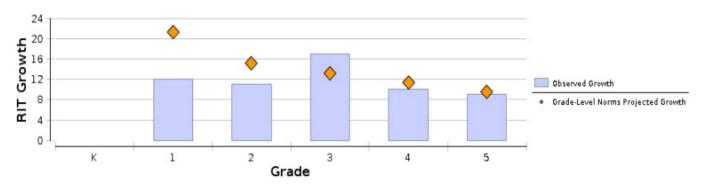
Language Arts: Reading



Carl D. Mayes Elementary

Math: Math K-12																
		Comparison Periods							Growth Evaluated Against							
		Fall 2020 Fall 2021 Growth			Grade-Level Norms Student Norms											
Grade (Fall 2021)	Total Number of Growth Events‡	Mean RIT Score	Standard Deviation	Achievement Percentile	Mean RIT Score	Standard Deviation	Achievement Percentile	Observed Growth	Observed Growth SE	Projected School Growth	School Conditional Growth Index	Conditional Growth	Students With Growth	Students Who Met Their Growth	Percentage of Students Who Met Growth Projection	Median Conditional Growth
K	1	*			*			*					*			
1	34	143.1	19.3	74	155.0	11.5	19	12	3.7	21.3	-3.26	1	34	9	26	28
2	31	159.7	11.4	48	170.3	12.4	21	11	1.3	15.2	-2.01	2	31	9	29	23
3	34	171.1	13.0	25	187.8	11.6	45	17	2.2	13.2	2.00	98	34	27	79	78
4	42	188.2	10.2	48	198.4	11.7	43	10	1.3	11.4	-0.79	21	42	19	45	36
5	44	198.3	9.7	43	207.0	10.8	39	9	0.9	9.6	-0.66	25	44	20	45	43

Math: Math K-12



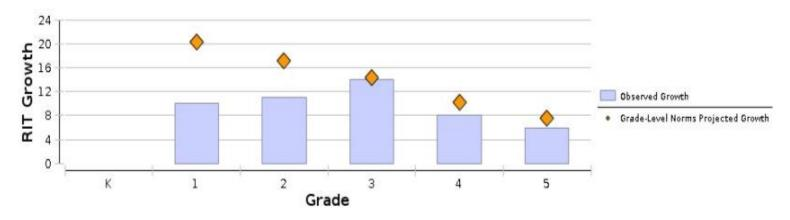
Fall 2020-Fall 2021

Carl D. Mayes Elementary

Language Arts: Reading

		Comparison Periods									
			Fall 202	0		Fall 202	1	Grow	th		
Grade (Fall 2021)	Total Number of Growth Events‡	Mean RIT Score	Standard Deviation	Achievement Percentile	Mean RIT Score	Standard Deviation	Achievement Percentile	Observed Growth	Observed Growth SE		
K	1	*			*			*			
1	34	140.3	17.9	76	150.3	9.2	15	10	3.3		
2	32	159.0	14.2	71	170.2	16.6	37	11	1.2		
3	34	169.5	16.0	33	183.8	13.1	35	14	2.6		
4	41	188.2	14.3	59	196.0	14.0	46	8	2.0		
5	45	197.4	11.4	54	203.4	12.3	44	6	1.2		

Language Arts: Reading

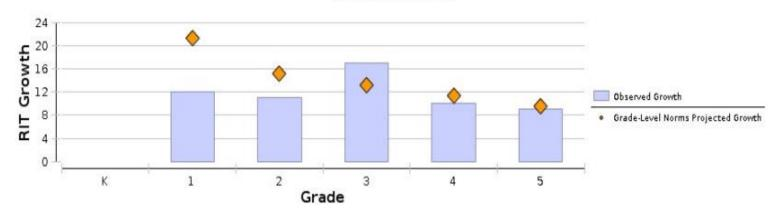


Carl D. Mayes Elementary

Math: Math K-12

		Comparison Periods									
			Fall 202	0		Fall 202	1	Growth			
Grade (Fall 2021)	Total Number of Growth Events‡	Mean RIT Score	Standard Deviation	Achievement Percentile	Mean RIT Score	Standard Deviation	Achievement Percentile	Observed Growth	Observed Growth SE		
K	1	*			*			*			
1	34	143.1	19.3	74	155.0	11.5	19	12	3.7		
2	31	159.7	11.4	48	170.3	12.4	21	11	1.3		
3	34	171.1	13.0	25	187.8	11.6	45	17	2.2		
4	42	188.2	10.2	48	198.4	11.7	43	10	1.3		
5	44	198.3	9.7	43	207.0	10.8	39	9	0.9		

Math: Math K-12



Parent Teacher Conference Attendance Data

	202:	1-22	2022-23				
	Number of students represented	Percentage of students represented	Number of students represented	Percentage of students represented			
All	252	96%	255	97%			